## νυικλυ

Solutions for refrigeration and air conditioning technology

# Refrigeration Appliances

Braze-free tube connections for service and original equipment

## **CONTENTS**

04	VULKAN
08	LOKRING®
12	STARTER KITS
16	ASSEMBLY TOOLS
20	LOKPREP®
22	LOKRING <sup>®</sup> TUBE CONNECTIONS
30	NAV CONNECTIONS
32	FILTER DRYERS
34	CHARGING TUBES
36	ACCESSORIES
40	LOKRING <sup>®</sup> ASSEMBLY TYPE 00
42	ONLINE-SERVICE
43	IMPRINT

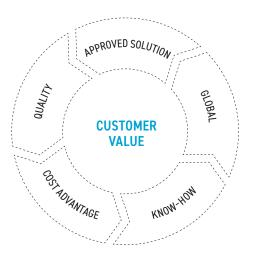


## THE VULKAN GROUP

## SINCE 1979 VULKAN HAS DEVELOPED, MANUFACTURED AND MARKETED MECHANICAL TUBE JOINING SYSTEMS FOR REFRIGERANT LINES.

With five production sites, over 50 sales companies and around 1,400 employees at 18 locations worldwide, the VULKAN Group is one of the technology and market leaders in the field of marine, industrial and energy technology as well as refrigeration and air conditioning technology.

Under the slogan "We ensure that systems work better." we provide our customers with customized solutions that help to improve their systems both technically and economically.



#### MARKETS AND PRODUCTS

Due to its diversified business portfolio, the VULKAN Group - in line with the markets it serves - is made up of three divisions: Marine, Industry and Energy and Refrigeration and Air Conditioning.

## EXPERTS FOR REFRIGERATION AND AIR CONDITIONING TECHNOLOGY

Originally developed for the most extreme conditions of aerospace applications, VULKAN's LOKRING tube joining technology has been continuously developed for domestic and commercial refrigeration as well as air conditioning applications.

#### APPROVED SOLUTION

## 2,500,000,000 LOKRING® CONNECTIONS

have been successfully used in the industrial volume production of refrigerators, freezers and air conditioning systems.

#### GLOBAL

## 1,000,000 LOKRINGS PER DAY

are produced in the five international production facilities of VULKAN on modern multi-spindle automatic lathe machines and shipped to 83 destination countries.

#### **COST ADVANTAGE**

## 7,000 CUSTOMERS

optimise their international competitive edge by using LOKRING tube connections as cost and quality benefit compared to brazed ones.

#### KNOW-HOW

## 650 UNIQUE TYPES OF LOKRING

are used at present by customers in order to optimally join tubes made of different materials and combinations of diameters.

#### QUALITY

## 100% QUALITY INSPECTION

of LOKRING based on automated industrial image processing as part of the certified VULKAN quality management system.

## THE VULKAN GROUP

#### CUSTOMIZED SOLUTIONS FOR BRAZE-FREE TUBE CONNECTIONS

Since 1979, we have continuously applied the expert knowledge gained as an original equipment manufacturer for the industry to our braze-free tube connections, providing customized solutions for tube connections used in the manufacture, installation and maintenance of refrigeration and air conditioning equipment. As the market leader in braze-free, permanent tube connections, we can supply a matched system of tube connections in original equipment quality and with all necessary certifications for almost any installation or service application. This also includes the corresponding assembly tools and accessories.

#### **EVERYTHING FROM A SINGLE SOURCE**

Our customers receive everything from a single source - from special development for specific customer requirements and in-house production to sales and service through local subsidiaries or authorized distributors. VULKAN's Refrigeration and Air Conditioning division is divided into the following business segments:

#### **⊖** OEM | PRODUCTION

The LOKRING Single Ring technology is a method for connecting metallic refrigerant lines without brazing so that they are permanent and hermetically sealed. For this purpose, VULKAN constructs customised LOKRING tube connectors for any application based on the tube materials, dimensions and tolerances and the associated assembly tools. Whether it is a matter of optimising costs, improving quality, or solving a problem – LOKRING Single Ring is the answer!

#### 

The patented LOKRING tube connection system provides an innovative system of braze-free tube connectors for every installation situation in refrigeration and air conditioning technology.

#### 

VULKAN provides an innovative system of braze-free tube connectors for every repair situation in refrigeration appliances.

#### 

Our technology includes an innovative system of braze-free tube connectors as well as hose connectors for every repair situation in vehicle air conditioning systems & E-Vehicle battery cooling circuits.

#### **RESEARCH AND DEVELOPMENT**

For the last decades, experienced engineers have built new solutions for customers' applications in the development centre in Germany.

#### **PRODUCT AND MANAGEMENT CERTIFICATION**

The products of VULKAN Refrigeration and Air Conditioning have of course TÜV product approval. Furthermore, the quality management system is certified according to ISO 9001 and the environmental management system according to ISO 14001. In addition, AEO certifications, leak tests and expert reports are available.

#### **CLIMATE PROTECTION**

Since our tube connections are hermetically sealed, we can ensure that no climate damaging refrigerants leak into the environment. Furthermore, LOKRING makes the use of environmental friendly but flammable refrigerants (HC) safer and allows the use of  $CO_2$  (R744). Thus, by using LOKRING tube connections you make a contribution to the active protection of the environment.

#### SERVICE

Whether you are seeking planning and consultancy for optimising the refrigeration cycle system by using braze-free tube connections, support with the introduction of the LOKRING technology in production or after-sales service – everything is available locally with competent VULKAN technicians.

#### **THE BEST CONNECTION - WORLDWIDE**

Operating with five international production facilities, with 18 VULKAN subsidiaries and an additional 13 agencies worldwide, we ensure that LOKRING expertise is available on site throughout the world. This means that our customers have rapid access to our specialists and that the necessary solutions are quickly available exactly where they are needed.



#### **CUSTOMER REFERENCES**

A small selection from more than 7,000 satisfied customers:



# LOKRING®

## THE PATENTED LOKRING<sup>®</sup> TUBE CONNECTION SYSTEM PROVIDES AN IN-NOVATIVE SYSTEM OF BRAZE-FREE TUBE CONNECTIONS FOR EVERY REPAIR SITUATION IN REFRIGERATION APPLIANCES.

LOKRING tube connections can be made without a great deal of force being necessary, using simple hand assembly tools. LOKRING ensures an absolutely clean, permanent and purely mechanical tube connection with long-term hermetic gas-tightness. This is confirmed by the

#### THE BENEFITS


- ⊕ Customer-friendly onsite service

- $\ensuremath{\mathfrak{O}}$  Repair work in situations where there is a fire hazard
- ⊕ Light hand assembly tool without energy exertion

special TÜV test and approval. All this makes LOKRING tube connections one of the most economical and reliable methods of connecting refrigerant tubes.

#### **AREAS OF APPLICATION**

- Household refrigeration appliances (refrigerators, freezers, wine coolers)
- Ready-to-use refrigeration equipment (refrigeration cabinets, bars, lockers, chillers)
- Refrigeration equipment for catering (sales counter refrigerators, flow-through coolers, portable cooling systems)



## THE BEST CONNECTION





#### ONE SYSTEM ENDLESS POSSIBILITIE


- ⊕ Straight connections
- ⊕ Capillary connections
- ⊕ T-connections
- ⊕ Connections with schrader valve

#### WITH LOKRING YOU CAN

- ⊕ Replace a charging tube

## LOKRING<sup>®</sup> BRASS CONNECTORS

THE TYPICAL LOKRING union joint consists of two LOKRINGs and one tubular joint for the acceptance of the two tube ends. Thanks to the conical inner contour of the LOKRING and the special outer contour of the joint, the diameter of the connection, is reduced during assembly to such an extent that the joint and the tube create a hermetically



### **TECHNICAL SPECIFICATIONS**

#### Reference standards: EN 378-2 and ISO 14903

Max. operating pressure: 50 bar (720 psi) – Observe the permissible operating pressure of the tube used.

#### Admissible refrigerants:

Suitable for all HCs, HFCs and mixtures. Not suitable for  $NH_3$ .

Temperature range: -50°C up to 150°C (-58°F up to 302°F)

#### Tube diameter range:

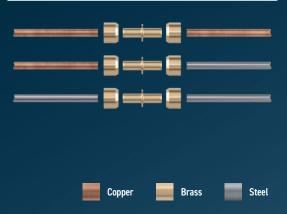
1.6 to 11 mm (1/16" to 3/8")

#### Minimum tube wall thickness:

- for operating pressures < 25 bar (360 psi): 0.5 mm (0.020")
- for operating pressures > 25 bar (360 psi):
   0.7 mm (0.028")\*

Approvals: TÜV

### MATERIAL COMBINATIONS




\*Applications > 25 bar (360 psi) with smaller tube wall thickness on request.

## LOKRING® ALUMINIUM CONNECTORS

sealed metal-to-metal connection. The lifetime gastightness of the fitted connection is ensured by the state of permanent elastic pre-tension, which is produced by the

radial forces of the LOKRINGs acting in the opposite direction to the tube-joint connection.



### **TECHNICAL SPECIFICATIONS**

#### Reference standards: EN 378-2 and ISO 14903

Max. operating pressure: 50 bar (720 psi) – Observe the permissible operating pressure of the tube used.

#### Admissible refrigerants:

Suitable for all HCs, HFCs and mixtures. Not suitable for  $NH_3$ .

Temperature range: -50°C up to 150°C (-58°F up to 302°F)

#### Tube diameter range:

1.8 to 9 mm (5/64" to 5/16")


#### Minimum tube wall thickness:

- for operating pressures < 25 bar (360 psi): 0.5 mm (0.020")
- Cu and St for operating pressures > 25 bar (360 psi): 0.7 mm (0.028")\*
- Al for operating pressures > 25 bar (360 psi): 0.8 mm (0.032")\*

#### Approvals:

TÜV

### MATERIAL COMBINATIONS



\*Applications > 25 bar (360 psi) with smaller tube wall thickness on request.

# LOKRING® TUBE CONNECTIONS



## **STARTER KITS**



### LOKRING<sup>®</sup> STARTER KITS



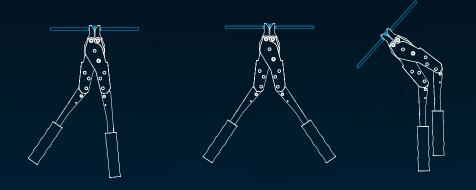
For a perfect start in the world of quick and, above all, low-cost repairs to plug-in refrigeration equipment.

## Article no.Article nameDescriptionL13005831LOKBOX CK-RA-01Complete KitL13005828LOKBOX SK-RA-01Starter Kit

Scope of supply	Qu	antity			Qua	intity
Article no. Article name	CK-RA-0	1 SK-RA-01	Article no.	Article name	CK-RA-01	SK-RA-01
L13003829 LOKTOOL HMR	K-V 1	1	L13000612	LOKRING 3/2 NR Ms 00	5	1
L20000200 LOKTOOL MB 8	2	2	L13000616	LOKRING 4/2 NR Ms 00	5	1
L20000201 LOKTOOL MB 1	0 1	1	L13000618	LOKRING 5/1,6 NR Ms 00	5	0
L14000878 LOKPREP 65G	1	1	L13000930	LOKRING 5/1,8 NR Ms 00	5	1
L14000002 SP-SL	1	1	L13000619	LOKRING 5/2 NR Ms 00	5	5
L13000775 LOKRING 5 NK	MS SV 00 2	0	L13000622	LOKRING 5/4 NR Ms 00	4	1
L13000776 LOKRING 6 NK	MS SV 00 2	0	L13001806	LOKRING 5/4,5 NR Ms 00	2	0
L13000766 LOKRING 6 VS I	MS 00 4	2	L13000625	LOKRING 6/2 NR Ms 00	4	1
L14000143 LOKRING 6 NF	MS SV NG 5	4	L13000629	LOKRING 6/4 NR Ms 00	3	1
L14000128 LOKRING DR 10	) 3	3	L13000632	LOKRING 6/4,5 NR Ms 00	3	0
L14002319 LOKRING DRS 1	11 3	2	L13000630	LOKRING 6/5 NR Ms 00	3	2
L14000118 LOKRING DRS 1	15 1	1	L13000634	LOKRING 6,5/5 NR Ms 00	3	0
L13000503 LOKRING 6 NK	AL 00 3	0	L13000635	LOKRING 6,5/6 NR Ms 00	3	0
L13005631 LOKRING 7 NK	AL 00 2	0	L13000640	LOKRING 7/4 NR Ms 00	3	1
L13005630 LOKRING 7,5 N	<pre><al00 2<="" pre=""></al00></pre>	0	L13000643	LOKRING 7/4,5 NR Ms 00	2	0
L13005625 LOKRING 8 NK	AL 00 2	1	L13000638	LOKRING 7/5 NR Ms 00	3	3
L13002357 LOKRING 5/2 N	R AL 00 3	0	L13000639	LOKRING 7/6 NR Ms 00	2	2
L13005928 LOKRING 7/6 N	R AL 00 2	1	L13000646	LOKRING 7,5/5 NR Ms 00	2	0
L13005929 LOKRING 7,5/6	NR AL 00 2	0	L13000645	LOKRING 7,5/6 NR Ms 00	2	2
L13005930 LOKRING 8/6 N	R AL 00 2	0	L13000653	LOKRING 8/5 NR Ms 00	2	2
L13005654 LOKRING 8/7 N	R AL 00 2	1	L13000654	LOKRING 8/6 NR Ms 00	3	3
L13005655 LOKRING 8/7,5	NR AL 00 2	1	L13000657	LOKRING 8/7 NR Ms 00	2	0
L13005657 LOKRING 9/8 N	R AL 00 2	0	L13000658	LOKRING 8/7,5 NR Ms 00	2	0
L13000576 LOKRING 2 NK	MS 00 5	1	L13000674	LOKRING 8,5/6 NR Ms 00	3	3
L13000580 LOKRING 3 NK	MS 00 5	0	L13000678	LOKRING 9/6 NR Ms 00	2	0
L13000584 LOKRING 4 NK	MS 00 1	1	L13000683	LOKRING 9,53/5 NR Ms 00	2	0
L13000587 LOKRING 5 NK	MS 00 4	3	L13000684	LOKRING 9,53/6 NR Ms 00	3	3
L13000588 LOKRING 6 NK	MS 00 5	5	L13000686	LOKRING 9,53/8 NR Ms 00	2	0
L13000592 LOKRING 8 NK	MS 00 2	1				

# **ASSEMBLY TOOLS**

#### LOKTOOL HMRK-V



Our patented hand assembly tools were developed especially for LOKRING assembly. You only need one tool, because the assembly jaws can be exchanged quickly and easily. Since the handles are offset on both sides, the HMRK-V is also suitable for flexible use during work in hard-to-reach areas.

## **ASSEMBLY TOOLS**

### LOKRING HAND ASSEMBLY TOOL



- Specially developed for the LOKRING assembly.
- Patented lever mechanism for assembly with minimum effort.
- ↔ Both handles bend for use in hard-to-reach areas.
- ↔ Made in Germany!

IMPORTANT: Assembly jaws not included.

Article no. Article name L13003829 LOKTOOL HMRK-V

### **ASSEMBLY JAWS FOR LOKRING CONNECTIONS TYPE 00**



- Suitable for the LOKPRESS Mini, LOKTOOL HMRK-V and HMRK-L hand assembly tools.
- Suitable for double-sided assembly of LOKRING type 00 connections.

Article no.	Article name	For tube outer-ø [mm  "]
L20000200	LOKTOOL MB 8	1.6 - 8.5   1/16 - 5/16
L20000201	LOKTOOL MB 10	9 - 11   3/8
L20000202	LOKTOOL MB 12	12 - 13   1/2

### **PRE-ASSEMBLY FITTINGS**



For the single sided pre-assembly of a LOKRING connector type 00.

LOKRING connector size	Article name
3	LOKTOOL VME 3
5	LOKTOOL VME 5
6	LOKTOOL VME 6
7 - 7,5	LOKTOOL VME 7
8	LOKTOOL VME 8

## **CORDLESS ASSEMBLY TOOL**

### **CORDLESS ASSEMBLY TOOL SET**





#### Features:

- $\ensuremath{\textcircled{}}$  Lightweight for one-hand operation
- Compact design for narrow space operation
- Automatic stop after assembly for battery power saving
- ${igodoldsymbol{\Theta}}$  LED for work area illumination
- ⊕ Made in Germany

For LOKRING connectors:

#### Article no. Article name

L14004431 LOKPRESS Mini Set-C-EU incl. plastic case

#### Technical data

Dimensions incl. rechargeable battery	(H x W x L): approx. 111 x 71 x 393 mm
Operating temperature:	- 10 °C up to 40 °C (14 °F up to 104 °F)
Battery charger:	100 - 240 V   50 - 60 Hz   35 W
Rechargeable battery:	10.8 V / 2.5 Ah Li-Ion
Recharge time:	40 min.
Number of pressings:	Minimum 100
Weight incl. rechargeable battery:	approx. 2.2 kg (4.85 lb)

#### Scope of supply

Article no.	Article name	Description
L14004393	LOKPRESS Mini LB	Li-Ion battery
L14004394	LOKPRESS Mini BC-EU	Battery charger EU





NOTE: The LOKPRESS Mini comes without assembly jaws.

### LONGER ASSEMBLY JAWS FOR LOKRING® CONNECTORS TYPE 00



- Approx. 30 mm longer than LOKTOOL MB 8
- $\oplus$  Easier assemblies in cramped spaces
- ⊕ Suitable for LOKPRESS Mini\*
- $\ensuremath{\mathfrak{O}}$  Suitable for double-sided assembly of LOKRING connectors type 00

uter-ø
/16 - 5/16

\*Not suitable for the hand assembly tools LOKTOOL HMRK-V and HMRK-L.

### LOKPRESS MINI LI-ION BATTERY



Overheat safety stop

### LOKPRESS MINI BATTERY CHARGER



- ↔ Li-Ion battery charger 100 V 240 V

Article no.	Article name	Description
L14004394	LOKPRESS Mini BC-EU	Battery charger EU

### **PLASTIC CASE**

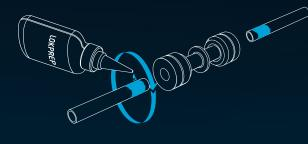


Robust plastic case for easy transportation of the LOKPRESS Mini tool set

Article no.	Article name	Description
L14004398	LOKPRESS Mini PC	Plastic case

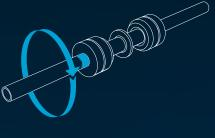
## LOKPREP<sup>®</sup> APPLICATION

#### **LOKPREP 65G**



#### POSSIBILITY A

Move the nozzle 360° around the tube to distribute the LOKPREP evenly.




POSSIBILITY B Rotate the moistened tube through 360° inside the



#### POSSIBILITY C

joint.

Rotate the joint through 360° around the end of the tube.



Metal tubes can have longitudinal grooves on the surface from production. These production-related faults can be compensated quite easily by moistening the tube ends to be connected with LOKPREP fluid before assembly. Thanks to its capillary characteristic, it can even flow into microscopic cavities and fill these out completely. LOKPREP is not an adhesive, rather an anaerobic sealant which hardens under oxygen exclusion and in contact with free metal ions.

## LOKPREP®



### **ANAEROBIC SEALANT**

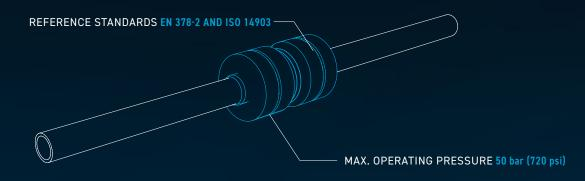


- Specially developed for the LOKRING assembly.
- $\ensuremath{\textcircled{}}$  Must be used for all LOKRING assemblies.
- ↔ Compensates for any unevenness in the tube surface.

Article no.	Article name	Content [ml]
L14000878	LOKPREP 65G	15

# LOKRING<sup>®</sup> TUBE CONNECTIONS

### LOKRING BRASS CONNECTORS



- ↔ CORROSION TEST ACCORDING TO ISO 9227 NSS
- ❸ TEMPERATURE CHANGE CYCLE TEST
- ↔ TENSILE TEST ACCORDING TO DIN EN 10 002
- ⊕ ALTERNATING PRESSURE TEST WITH 250,000 CYCLES
- ⊖ BURST PRESSURE TEST UP TO 200 bar (2,900 psi)
- ➔ JOINS: COPPER TO COPPER / COPPER TO STEEL / STEEL TO STEEL

## STRAIGHT BRASS CONNECTORS



### STRAIGHT BRASS CONNECTORS TYPE 00

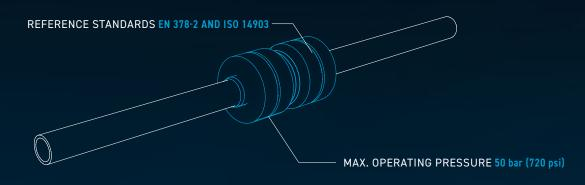


For connecting copper and/or steel tubes with identical tube outer diameters.

Article no.	Article name	For tube oute [ mm   "	er-ø]
L13000575	LOKRING 1,6 NK Ms 00	1.6   1/1	16
L13000932	LOKRING 1,8 NK Ms 00	1.8   -	
L13000576	LOKRING 2 NK Ms 00	2   5/6	54
L13000578	LOKRING 2,2 NK Ms 00	2.2   -	
L13000579	LOKRING 2,5 NK Ms 00	2.5   3/3	32
L13000580	LOKRING 3 NK Ms 00	3   -	
L13000582	LOKRING 3,2 NK Ms 00	3.2   -	
L13000583	LOKRING 3,5 NK Ms 00	3.5   -	
L13000584	LOKRING 4 NK Ms 00	4   5/3	32
L13000587	LOKRING 5 NK Ms 00	5   3/*	16
L13000588	LOKRING 6 NK Ms 00	6   1/4	4
L13000589	LOKRING 6,5 NK Ms 00	6.5   -	
L13000590	LOKRING 7 NK Ms 00	7   -	
L13000591	LOKRING 7,5 NK Ms 00	7.5   -	
L13000592	LOKRING 8 NK Ms 00	8   5/*	16
L13000595	LOKRING 9,53 NK Ms 00	9.53   3/8	3
L13000596	LOKRING 10 NK Ms 00	10   -	

# LOKRING<sup>®</sup> TUBE CONNECTIONS

### LOKRING ALUMINIUM CONNECTORS



- ↔ CORROSION TEST ACCORDING TO ISO 9227 NSS
- ❸ TEMPERATURE CHANGE CYCLE TEST
- $\ensuremath{\textcircled{}}$  TENSILE TEST ACCORDING TO DIN EN 10 002
- ⊕ BURST PRESSURE TEST UP TO 200 bar (2900 psi)
- JOINS: ALUMINIUM TO ALUMINIUM / ALUMINIUM TO COPPER / ALUMINIUM TO STEEL

## STRAIGHT ALUMINIUM CONNECTORS



### STRAIGHT ALUMINIUM CONNECTORS TYPE 00



For connecting aluminium tubes and for connecting aluminium tubes to copper or steel tubes with identical tube outer diameters.

Article no.	Article name		e outer-ø   "]
L13005354	LOKRING 1,8 NK AL 00	1.8	-
L13000498	LOKRING 2 NK AL 00	2	5/64
L13000502	LOKRING 5 NK AL 00	5	3/16
L13000503	LOKRING 6 NK AL 00	6	1/4
L13005631	LOKRING 7 NK AL 00	7	-
L13005630	LOKRING 7,5 NK AL 00	7.5	-
L13005625	LOKRING 8 NK AL 00	8	5/16

## STRAIGHT BRASS REDUCING CONNECTORS

### STRAIGHT BRASS REDUCING CONNECTORS TYPE 00



For connecting copper and/or steel tubes with different tube outer diameters.

Article no.	Article name	Outer-ø [ mm			Outer-ø [mm	i tube 2   "]	Article no.	Article name	Outer-9 [mm			Outer-( [ mm	ø tube 2   "]
L13001157	LOKRING 3/1,8 NR Ms 00	3	-	$\rightarrow$	1.8	-	L13000638	LOKRING 7/5 NR Ms 00	7	-	$\rightarrow$	5	3/16
L13000612	LOKRING 3/2 NR Ms 00	3	-	$\rightarrow$	2	5/64	L13000639	LOKRING 7/6 NR Ms 00	7	-	$\rightarrow$	6	1/4
L13000931	LOKRING 4/1,8 NR Ms 00	4	5/32	$\rightarrow$	1.8	-	L13000646	LOKRING 7,5/5 NR Ms 00	7.5	-	$\rightarrow$	5	3/16
L13000616	LOKRING 4/2 NR Ms 00	4	5/32	$\rightarrow$	2	5/64	L13000645	LOKRING 7,5/6 NR Ms 00	7.5	-	$\rightarrow$	6	1/4
L13000618	LOKRING 5/1,6 NR Ms 00	5	3/16	$\rightarrow$	1.6	1/16	L13000651	LOKRING 8/2 NR Ms 00	8	5/16	$\rightarrow$	2	5/64
L13000930	LOKRING 5/1,8 NR Ms 00	5	3/16	$\rightarrow$	1.8	-	L13000652	LOKRING 8/4 NR Ms 00	8	5/16	$\rightarrow$	4	5/32
L13000619	LOKRING 5/2 NR Ms 00	5	3/16	$\rightarrow$	2	5/64	L13000653	LOKRING 8/5 NR Ms 00	8	5/16	$\rightarrow$	5	3/16
L13000623	LOKRING 5/2,2 NR Ms 00	5	3/16	$\rightarrow$	2.2	-	L13000654	LOKRING 8/6 NR Ms 00	8	5/16	$\rightarrow$	6	1/4
L13000624	LOKRING 5/2,5 NR Ms 00	5	3/16	$\rightarrow$	2.5	3/32	L13000656	LOKRING 8/6,5 NR Ms 00	8	5/16	$\rightarrow$	6.5	-
L13000620	LOKRING 5/3 NR Ms 00	5	3/16	$\rightarrow$	3	-	L13000657	LOKRING 8/7 NR Ms 00	8	5/16	$\rightarrow$	7	-
L13000621	LOKRING 5/3,5 NR Ms 00	5	3/16	$\rightarrow$	3.5	-	L13000658	LOKRING 8/7,5 NR Ms 00	8	5/16	$\rightarrow$	7.5	-
L13000622	LOKRING 5/4 NR Ms 00	5	3/16	$\rightarrow$	4	5/32	L13000673	LOKRING 8,5/5 NR Ms 00	8.5	-	$\rightarrow$	5	3/16
L13001806	LOKRING 5/4,5 NR Ms 00	5	3/16	$\rightarrow$	4.5	-	L13000674	LOKRING 8,5/6 NR Ms 00	8.5	-	$\rightarrow$	6	1/4
L13002334	LOKRING 6/1,8 NR Ms 00	6	1/4	$\rightarrow$	1.8	-	L13000675	LOKRING 8,5/8 NR Ms 00	8.5	-	$\rightarrow$	8	5/16
L13000625	LOKRING 6/2 NR Ms 00	6	1/4	$\rightarrow$	2	5/64	L13000678	LOKRING 9/6 NR Ms 00	9	-	$\rightarrow$	6	1/4
L13000626	LOKRING 6/2,2 NR Ms 00	6	1/4	$\rightarrow$	2.2	-	L13000681	LOKRING 9/7 NR Ms 00	9	-	$\rightarrow$	7	-
L13000627	LOKRING 6/2,5 NR Ms 00	6	1/4	$\rightarrow$	2.5	3/32	L13000679	LOKRING 9/8 NR Ms 00	9	-	$\rightarrow$	8	5/16
L13000628	LOKRING 6/3 NR Ms 00	6	1/4	$\rightarrow$	3	-	L13000683	LOKRING 9,53/5 NR Ms 00	9.53	3/8	$\rightarrow$	5	3/16
L13000631	LOKRING 6/3,2 NR Ms 00	6	1/4	$\rightarrow$	3.2	-	L13000684	LOKRING 9,53/6 NR Ms 00	9.53	3/8	$\rightarrow$	6	1/4
L13000629	LOKRING 6/4 NR Ms 00	6	1/4	$\rightarrow$	4	5/32	L13000691	LOKRING 9,53/7 NR Ms 00	9.53	3/8	$\rightarrow$	7	-
L13000632	LOKRING 6/4,5 NR Ms 00	6	1/4	$\rightarrow$	4.5	-	L13000686	LOKRING 9,53/8 NR Ms 00	9.53	3/8	$\rightarrow$	8	5/16
L13000630	LOKRING 6/5 NR Ms 00	6	1/4	$\rightarrow$	5	3/16	L13000695	LOKRING 10/6 NR Ms 00	10	-	$\rightarrow$	6	1/4
_13000634	LOKRING 6,5/5 NR Ms 00	6.5	-	$\rightarrow$	5	3/16	L13000696	LOKRING 10/8 NR Ms 00	10	-	$\rightarrow$	8	5/16
L13000635	LOKRING 6,5/6 NR Ms 00	6.5	-	$\rightarrow$	6	1/4	L13000705	LOKRING 11/6 NR Ms 00	11	-	$\rightarrow$	6	1/4
L13000640	LOKRING 7/4 NR Ms 00	7	-	$\rightarrow$	4	5/32	L13000706	LOKRING 11/8 NR Ms 00	11	-	$\rightarrow$	8	5/16
L13000643	LOKRING 7/4,5 NR Ms 00	7	-	$\rightarrow$	4.5	-							

## STRAIGHT ALUMINIUM **REDUCING CONNECTORS**

### STRAIGHT ALUMINIUM REDUCING CONNECTORS TYPE 00



For connecting aluminium tubes and for connecting aluminium tubes to copper or steel tubes with different tube outer diameters.

Article no.	Article name	Outer-ø tube 1 [mm   "]	Outer-ø tube 2 [mm   "]	Article no. Article name	Outer-ø tube 1 [ mm   " ]	Outer-ø tube 2 [mm   "]
L13001785	LOKRING 4/2 NR AL 00	4 5/32	ightarrow 2 $ ightarrow$ 5/64	L13005650 LOKRING 8/2 NR AL 00	8   5/16	ightarrow 2   5/64
L13002432	LOKRING 5/1,8 NR AL 00	5   3/16	→ 1.8   -	L13005651 LOKRING 8/3 NR AL 00	8   5/16	→ 3   -
L13002357	LOKRING 5/2 NR AL 00	5   3/16	$ ightarrow$ 2 $\mid$ 5/64	L13005652 LOKRING 8/5 NR AL 00	8   5/16	$ ightarrow$ 5 $\mid$ 3/16
L13000964	LOKRING 6/2 NR AL 00	6   1/4	$ ightarrow$ 2 $\mid$ 5/64	L13005930 LOKRING 8/6 NR AL 00	8   5/16	$\rightarrow$ 6   1/4
L13000528	LOKRING 6/5 NR AL 00	6   1/4	$ ightarrow$ 5 $\mid$ 3/16	L13005654 LOKRING 8/7 NR AL 00	8   5/16	$ ightarrow$ 7 $\mid$ -
L13005928	LOKRING 7/6 NR AL 00	7   -	$\rightarrow$ 6   1/4	L13005655 LOKRING 8/7,5 NR AL 00	8   5/16	$ ightarrow$ 7.5 $\mid$ –
L13005929	LOKRING 7,5/6 NR AL 00	7.5   -	$\rightarrow$ 6   1/4	L13005657 LOKRING 9/8 NR AL 00	9   -	$\rightarrow$ 8   5/16

# **T-REDUCING CONNECTORS**

### **BRASS T-REDUCING CONNECTORS TYPE 00**

 $\ensuremath{\textcircled{}}$  For connecting copper and/or steel tubes with different tube outer diameters.

 $\ensuremath{\textcircled{}}$  Allows insertion of a capillary tube into the suction line.

IMPORTANT: For making the assembly, the LOKTOOL NTR-8 is required.

Article no.	Article name	Outer-ø tube 1 [ mm   " ]	Outer-ø tube 2 [ mm   " ]	Outer-ø tube 3 [mm   "]
L13000748	LOKRING 7/6/2 NTR Ms 00	7   -	6   1/4	2   5/64
L13000750	LOKRING 7,5/6/2 NTR Ms 00	7.5   -	6   1/4	2   5/64
L13000751	LOKRING 8/6/2 NTR Ms 00	8   5/16	6   1/4	2   5/64

### **ASSEMBLY FITTING**



- ↔ For assembling a T-branch.
- Suitable for LOKRING T-connectors or T-reducing connectors type 00.
- ↔ For assembly, the insert is simply inserted into the assembly jaw.

Article no. Article name L13000864 LOKTOOL NTR-8

## **CONNECTORS WITH SCHRADER VALVE AND STOPPERS**

### **BRASS CONNECTORS TYPE 00 WITH SCHRADER VALVE**



- ↔ For connecting copper and/or steel tubes with identical tube outer diameters.
- ↔ With 1/4" SAE schrader valve port connection.

Article no.	Article name	For tube outer-ø [ mm   " ]
L13000775	LOKRING 5 NK Ms SV 00	5   3/16
L13000776	LOKRING 6 NK Ms SV 00	6   1/4
L13000778	LOKRING 8 NK Ms SV 00	8   5/16
L13000779	LOKRING 9,53 NK Ms SV 00	9.53   3/8

### **BRASS STOPPERS TYPE 00**



For hermetically sealing tube ends.

Article no.	Article name	For tube outer-ø [ mm   " ]
L13000765	LOKRING 5 VS Ms 00	5   3/16
L13000766	LOKRING 6 VS Ms 00	6   1/4
L13000767	LOKRING 7 VS Ms 00	7   -
L13000769	LOKRING 8 VS Ms 00	8   5/16
L13000771	LOKRING 9,53 VS Ms 00	9.53   3/8

### STRAIGHT STOPPERS TYPE 00 WITH SCHRADER VALVE CONNECTION



- For easily adding a service port to a refrigerant circuit
- ↔ Suitable for R290 and R600a
- ⊕ 1/4" SAE connection
- Reference standards: EN 378-2 and ISO 14903

Article no.	Article name		e outer-ø   "]
L13006471	LOKRING 6 VS Ms SV 00	6	1/4
L13006527	LOKRING 8 VS Ms SV 00	8	5/16

### 90°-STOPPERS TYPE 00 WITH SCHRADER VALVE CONNECTION

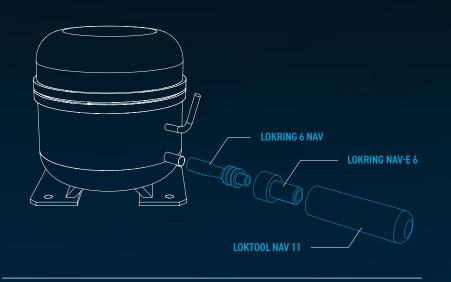


- For easily adding a service port to a refrigerant circuit
- 90° elbow ensures easy connection of a service hose even in tight installation spaces
- ↔ Suitable for R290 and R600a
- ⊕ 1/4" SAE connection
- Reference standards:
   EN 378-2 and ISO 14903
- Approvals: TÜV

Article no.	Article name	For tube outer-ø [ mm   " ]
L13006484	LOKRING 6 NWK Ms SV 00	6   1/4
L13006364	LOKRING 8 NWK Ms SV 00	8   5/16

## NAV CONNECTIONS

### **EXAMPLE OF USE**



NAV connections allow the use of LOKRING on the short tube ends of a compressor.

# **NAV CONNECTIONS**

### **NAV CONNECTIONS**



- Allows the use of LOKRING on the short tube ends of a compressor.

Article no.	Article name	For tube outer-ø [mm   "]
L13000817	LOKRING 6 NAV	6.35   1/4
L13000818	LOKRING 7 NAV	7   -
L13000820	LOKRING 8 NAV	8   -
L13000926	LOKRING 9,53 NAV	9.53   3/8

### **NAV ASSEMBLY TOOL**



Basic tool for assembling LOKRING NAV connections.

Article no.Article nameL13000919LOKTOOL NAV 11

### **NAV ASSEMBLY FITTINGS**

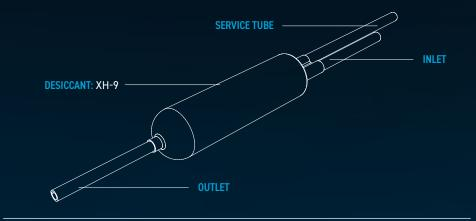


Assembly insert for the NAV 11 assembly tool for assembling LOKRING NAV connections.

Article no.	Article name	For NAV connection sizes
L13000914	LOKRING NAV-E 6	6
L13000915	LOKRING NAV-E 8/7	7 - 8
L13000917	LOKRING NAV-E 9,53	9.53

## **FILTER DRYERS**

#### FILTER DRYER WITH SERVICE TUBE



Protects the refrigeration circuit against moisture, acids and dirt particles.

## **FILTER DRYERS**

### **FILTER DRYERS**

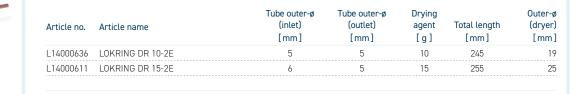


- $\odot$  Protects the refrigeration circuit against moisture, acids and dirt particles.
- ↔ Desiccant: XH-9

Article no.	Article name	Tube outer-ø (inlet) [ mm ]	Tube outer-ø (outlet) [mm]	Drying agent [ g ]	Total length [mm]	Outer-ø (dryer) [mm]
L14000128	LOKRING DR 10	5	5	10	200	19
L14000377	LOKRING DR 20	5	5	20	218	24

#### FILTER DRYER WITH SERVICE TUBE

- ⊖ Protects the refrigeration circuit against moisture, acids and dirt particles.
- Desiccant: XH-9
- Service tube outer-ø: 6 mm



### FILTER DRYER WITH SERVICE TUBE AND SCHRADER VALVE

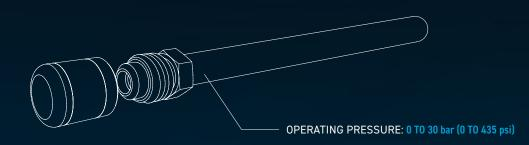
- $\ensuremath{\textcircled{}}$  Protects the refrigeration circuit against moisture, acids and dirt particles.
- ➔ Desiccant: XH-9
- ↔ Service tube outer-ø: 6 mm



Article no. Article name	Tube outer-ø (inlet) [mm]	Tube outer-ø (outlet) [mm]	Drying agent [g]	Total length [mm]	Outer-ø (dryer) [mm]
L14002319 LOKRING DRS 11	5	5	11	245	19
L14000118 LOKRING DRS 15	6	5	15	230	25

## **CHARGING TUBES**

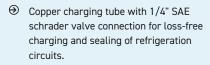
#### **CHARGING TUBES WITH SCHRADER VALVE**



Copper charging tube with 1/4" SAE schrader valve connection for loss-free charging and sealing of refrigeration circuits.

## **CHARGING TUBES**

### CHARGING TUBES WITH SCHRADER VALVE



 $\ensuremath{\varTheta}$  Suitable for flammable refrigerants.

Article no.	Article name	Total length [mm]
L14000143	LOKRING 6 NF Ms SV NG	≈100
L14000139	LOKRING 6 NF Ms SV 01	≈330
Technical D		

reennieut Data	
Tube outer-ø:	6 mm
Wall thickness:	0.7 mm
Operating pressure:	0 to 30 bar (0 to 435 psi)
Temperature range:	-30°C to 150°C (-22°F to 302°F)

### **CHARGING TUBES**



Article no. Article name	Total length [mm]
L14000609 LOKRING 6 NF Ms 00	≈150
Technical Data	
Technical Data	
Tube outer-ø:	6 mm

lube outer-ø:	6 mm
Wall thickness:	1.0 mm
Operating pressure:	0 to 30 bar (0 to 435 psi)
Temperature range:	-30°C to 150°C (-22°F to 302°F)

## ACCESSORIES

**TUBE DEBURRER** 

- GRATFIX N-E TUBE DEBURRER 00000 0

For quick and clean deburring of tubes, edges and steel plates.

# ACCESSORIES

#### SANDPAPER



- $\ensuremath{{\bigoplus}}$   $\ensuremath{{\operatorname{For}}}$  cleaning tube ends.
- → Grain: 120
- ⊕ Dimensions: 230 mm x 280 mm
- $\ominus$  Highest quality from 3M.

### **ABRASIVE MAT**



- $\ensuremath{\textcircled{}}$  For cleaning tube ends without scratching.
- O Suitable for all surfaces.
- ⊕ Dimensions: 158 mm x 224 mm
- $\ominus$  Highest quality from 3M.

Article no. Article name

Article no. Article name

L14000002 SP-SL

L14002211 AM-SV

### **COMPACT TUBE CUTTER**



Diameter range: 3 to 16 mm (1/8" to 5/8")

Article no.	Article name	Description
L14001102	TC-1050	Tube cutter
L14001103	TCS-1050	Cutting blade

### **CAPILLARY TUBE CUTTING PLIERS**

- $\bigcirc$  For clean cutting of capillary tubes.
- $\ominus$  No reduction of inner diameter.
- O Suitable for all capillary tube diameters.

 Article no.
 Article name

 L14000005
 CTP-1



## ACCESSORIES

### **TUBE CUTTING PLIERS**



- ➔ For cutting aluminium, copper and steel tubes.
- Can be used on wall thicknesses up to 1 mm.
- A 120° rotation is sufficient to make the cut.
- Particularly useful in tight assembly areas.
- Minimizes the loss of assembly length of the tube to be separated.

Article no.	Article name	Description
L14000166	LRSZ	Tube cutting pliers
L13001304	LRSM	Cutting blade

### **PINCH-OFF TOOL**



- $\bigcirc$  For pinching off charging tubes.
- ↔ Diameter range: up to 10 mm (3/8")

Article no. Article name L14000201 ABZ-008

### PIERCING PLIERS TOOL SET



LOKB0X

- $\bigcirc$  For opening the refrigeration circuit.
- ↔ For recovering refrigerant and conducting pressure tests.
- $\ensuremath{\boxdot}$  Suitable for dryers or copper tubes.
- ↔ Hose connection: 1/4" SAE

#### Article no. Article name L13001976 AZ-027K

3001976 AZ-027

#### Scope of supply

Article no.	Article name	Description	Quantity
L14000202	AZ-027	Piercing pliers	1
L14000211	AZ-027A	Spare insert	1
L14000212	AZ-027B	Spare gasket	1
L14000370	AZ-027C	Gasket for insert	1
L14000651	AZ-027D	Insert 1/4"	1
L14000654	AZ-027E	Insert 5/16"	1

### **PIERCING PLIERS**



- For recovering refrigerant from defective but still pressurised refrigeration circuits.
- $\bigcirc$  Suitable for copper tubes.
- $\ominus$  For tube outer diameter of 6 mm (1/4").
- ↔ Hose connection: 1/4" SAE

Article no.	Article name	Description
L13004882	EZ-LC	Piercing pliers
L14004422	EZ-LC-E	Piercing pin
L14003019	EZ-LC-D	Spare gasket

### **TUBE PIERCING VALVE**



- ↔ Hose connection: 1/4" SAE

Article no.	Article name	For tube outer-ø
L14001027	BPV31	1/4", 5/16", 3/8" (6 mm, 8 mm, 10 mm)
L14001028	BPV21	1/2", 5/8" (12.7 mm, 16 mm)

### **TUBE DEBURRER**

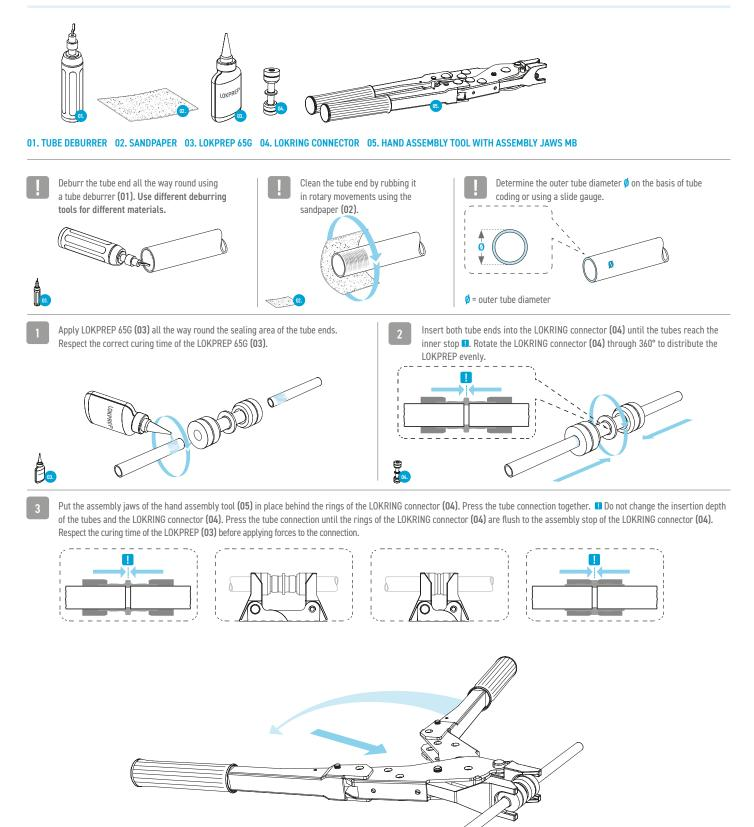


For quick and clean deburring of tubes, edges and steel plates.

Article no.	Article name	Description
L14001362	Gratfix N-E	Tube deburrer
L14001363	N-E100	Replacement blade

# LOKRING<sup>®</sup> ASSEMBLY TYPE 00





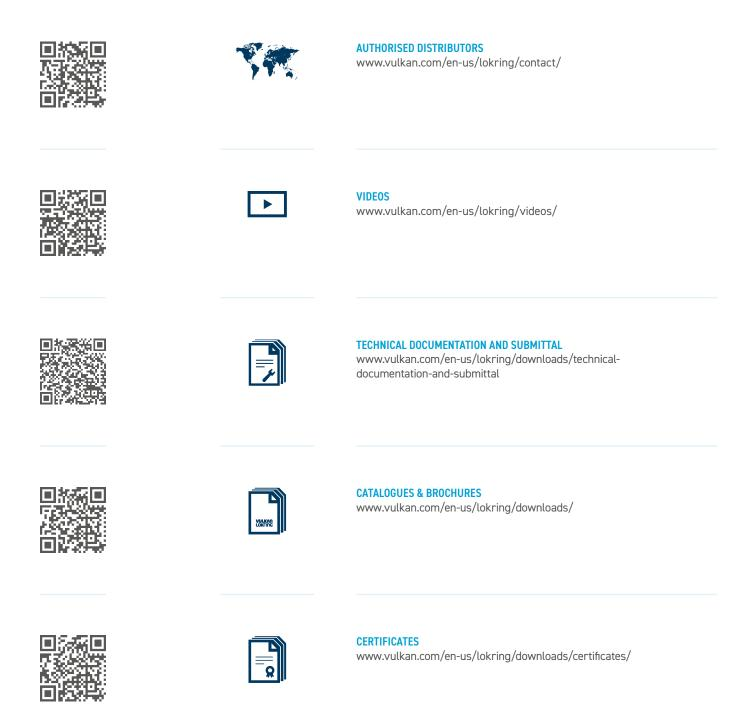


# NOTES

•	0	0		•		0					•	•	•			•	۰	•	•	0	0	•	•	0	•	•	۰	0	•			0		
•	٠	ō	0	0	•	0	0	0	•	•	•		٠			•	۰	0	0	0	0		•	0	0			0	٥	0	•	0	•	•
٠	•	٠		•		٠			•			۰	٠	٠	٠	٠	٠	٠		•	•	٠			•	٠	٠	•	٠				•	٠
•	۰	0				۰				•	٠	٠	٠	•	٠	٠	•	٠	۰	•	•	•	٠	•	•	٠	۰	•	٠			•	٠	•
	۰	•		•	•	•			•			٠	•	٠	٠	٠		•		•	•				•		٠	•	•		•		٠	•
	٠									٠	•	٠	•	٠	•	•	٠	٠				٠	•	•		٠	٠		٠		•	•	٠	•
۰	۰	0	٠	0	٠	0		•	٠	٠	٠	۰	٠	٠	٠	٠	0	0	٠	0	0		٠	٠	0		٠	0	0	•	•	٠	٠	٠
•	٠	٠		٠		٠				٠	٠	٠	٠	٠	٠	٠	٠	٠	•	•	٠	٠			٠	٠	٠	٠	٠			•	٠	•
•	۰	۰		۰	•	۰		•	•	٠	•	٠	٠		•	۰	٠	٠	٠	•	0	٠	٠	•	0		۰	۰	۰		•	•	٠	•
•	٠	٥	٠	٠	٠	٥	٠	۰	٠	٠	٠	٠	٠	٠	٠	٠		٠	۰	0	•		٠	۰	•		٠	0	0	٠	٠	۰	•	٠
•	۰	•	٠	•	•	•	٠		•	•	٠	۰	٠	٠	٠	٠	٠		•	•	•	٠	٠		•	٠	٠	•	•		•	•	٠	٠
٠	٠	•	0	٠	٠	•	0	٠	٠	•	٠	٠	۰	٠	۰	۰	٠	0	•	0	٠	٠	٠	٠	0	٠	٠	0	٥	٠	•	•	•	0
۰	٠	۰	٠	٠	٠	۰	٠	•	٠	٠	٠	۰	٠	٠	٠	٠	٠	٠	٠	٠	۰	٠	٠	٠	٠	٠	۰	٠	٠	٠	•	•	٠	•
•	٠	٠		۰	•	٠	•	•	•	•	•	٠	٠	•	•	۰	٠	٠	•	•	•	•	•	•	•	•	٠	۰	۰	•	•	•	٠	•
0	۰	٥	•	•	•	٥		•	•	۰	٠	٠	٠	٠	٠	٠	٠	٠	۰	•	•	٠	•	•	•	٠	۰	٠	٠		•	•	٠	•
•	۰	٥	٠	•	•	0	٠		•	٠	۰	٠	٠	٠	٠	۰	٠	•	٠	•	٠	٠	٠	•	٠	٠	٠	•	٠	•	•	•	٠	٠
•	٠	٠		•	0	٠		٠	•	٠	٠	۰	٠	٠	۰	۰	٠	٠	٠	0	•	٠	٠	۰	•	٠	٠	0	٠			٠	٠	•
•	۰	۰	•	۰	۰	۰	•	•	۰	۰	۰	۰	۰	•	•	0	۰	۰	۰	•	٥	٠	۰	•	•	٠	•	•	۰	۰	•	•	٠	•
•	۰	•	•	•	•	•	•	•	•	•	•	•	•	•	•	•	0	0	•	0	0		•	•	0		٠	0	0	•	•	•	٠	•
0	•	0	•	0	•	0	•		•	•	•	0	•	۰	٠	•	0		•	•	0	0	•	•	•	0	•	•	•	0	•	•	٠	•
•	•	0 L	0	0	•	0 L	0	•	•	•	•	•	•	•	•	•	•	0	•	0	0	•	•	•	0	•	•	0	0	•	•	•	•	•
•	•	•	•	•	•	•	•	•	•	•	•	•	•	•	•	•	•	•	•	•	•	•	•	•	•	•	•	•	•	•	•	•	•	•
																																	•	
	•	•		•		•				•	•	•		•			٠	•			•	•	•		•	•	•	0	•			•	•	
	•																•																•	
	•	0				0													•					•			٠		•				•	
	•												•								0								0				•	
•	٠	۰				۰						٠		•	٠		٠	•	•		•	٠		•		٠	٠	•	٠			•	٠	
	٠	•	•	0	•	•	•		•		٠		٠		•	٠	۰	٠		0	0		٠		0		٠	0	۰	•	•		٠	•
	٠									•	٠	٠		٠			•		•			•	٠	•						•			٠	
•	•	0		•		0		•		٠			٠			۰	٠	٠	0	0	0		•	•	0			0	۰			•	•	
	۰	٥	0	•	٠	٥	0		٠	٠	٠	٠	۰		•	۰	٠	0	•	0	0	٠	٠	•	0		•	0	٥	٠		٠	٠	•
٠	٠	٠	•		•	٠	•	•	•	•	٠	٠	٠	٠	٠	٠	٠	٠		•	•	٠	٠	•	•	٠	٠	٠	٠	•	•	٠	٠	•
٠	٠	•	•			•	•			•	٠	٠	٠	٠	٠	٠	٠	٠		•	•	٠	٠	•	•	٠	٠	•	٠	•	•	•	٠	٠
٠	٠	٥	٠	۰	٠	٥	٠	•	٠	٠	٠		٠	•	•	٠	٠	٠	۰	0	0		٠	0	0		٠	0	۰	•	•	0	•	٠
•	۰	0	٠		•	0	٠		•	٠	•	٠	٠	•	٠	٠	0	•		0	0		•					0	0		•	0	٠	٠
0	٠	0	۰	۰	۰	÷	۰		۰	۰	٠	۰	٠	٠	۰	۰	٥	0	٠	0	0	٠	٠	0	٥	۰	٠	0	٥	٠	٠	0	٠	٠

## **ONLINE-SERVICE**

## FOR FURTHER INFORMATION, PLEASE REFER TO OUR WEBSITE **WWW.VULKAN.COM**



## IMPRINT

#### **PUBLISHER:**

VULKAN Lokring Rohrverbindungen GmbH & Co. KG Heerstraße 66, 44653 Herne / Germany Tel.: + 49 (23 25) 922-155 E-mail: info.lok@vulkan.com

#### **CONCEPT AND DESIGN:**

Hackforth Holding GmbH & Co. KG VULKAN Marketing Heerstraße 66, 44653 Herne / Germany E-mail: marketing@vulkan.com

#### **PREPRESS:**

Hackforth Holding GmbH & Co. KG VULKAN Marketing Heerstraße 66, 44653 Herne / Germany E-mail: marketing@vulkan.com

#### VALIDITY CLAUSE

The LOKRING<sup>®</sup> tube connection technology represents a proven method of producing hermetically sealed metal-to-metal tube connections. The LOKRING<sup>®</sup> tube connections are mainly used in the refrigeration and air conditioning industries. The use of LOKRING<sup>®</sup> tube connection technology in other fields is to be discussed with VULKAN. VULKAN as the supplier is responsible for the qualitative delivery of the tube connections and tools which are ordered from this catalogue.

The purchaser is responsible for the use of the LOKRING<sup>®</sup> tube connections and tools as directed. The assembly has to be done accordingly to the instructions and exclusively with original LOKRING<sup>®</sup> parts. The present Refrigeration Appliances catalogue shall replace all previous editions, any previous printings shall no longer be valid. The data contained in this catalogue refers to the valid state of affairs in time of the copy deadline. Any changes due to technical progress are reserved.

#### Status: 06/2025

All duplication, reprinting and translation rights are reserved. Further remarks for the LOKRING<sup>®</sup> assembly are available on request.

#### Article no.: L19000213



## www.vulkan.com/en-us/lokring/videos/